IAPMO RESEARCH AND TESTING, INC.


5001 E. Philadelphia Street, Ontario, CA 91761 • Phone (909) 472-4100 • Fax (909) 472-4244 • www.iapmort.org







CERTIFICATE OF LISTING



IAPMO Research and Testing, Inc. is a product certification body which tests and inspects samples taken from the supplier's stock or from the market or a combination of both to verify compliance to the requirements of applicable codes and standards. This activity is coupled with periodic surveillance of the supplier's factory and warehouses as well as the assessment of the supplier's Quality Assurance System. This listing is subject to the conditions set forth in the characteristics below and is not to be construed as any recommendation, assurance or guarantee by IAPMO Research and Testing, Inc. of the product acceptance by Authorities Having Jurisdiction.

Issued To:

FRANZ KALDEWEI GMBH & CO. KG

BECKUMER STRASSE 33-35 AHLEN 59229, GERMANY

Product:

Plumbing Fixtures (Porcelain Enameled Steel)

Products are in compliance with the following code(s):

N/A - CLASSIFIED

(This is not a listing for code compliance)

Products are in compliance with the following standard(s)

ASME A112.19.1-2018/CSA B45.2-2018

File Number: C-6254

Effective Date: June 2019

Revised Date: August 24, 2021

Void After: June 2024*

Chairman, Product Certification Committee



Chief Technical Service Officer

*This certificate is not evidence of current listing. To verify listing status, visit the IAPMO R&T Product Listing Directory at pld.iapmo.org

This listing period is based upon the last date of the month indicated on the Effective Date and Void After Date shown above. Any change in material, manufacturing process, marking or design without having first obtained the approval of the Product Certification Committee, or any evidence of non-compliance with applicable codes and standards or of inferior workmanship, may be deemed sufficient cause for revocation of this listing. Production of or reference to this form for advertising purposes may be made only by specific written permission of IAPMO Research and Testing, Inc. Any alteration of this certificate could be grounds for revocation of the listing. This document shall be reproduced in its entirety.



Issued To: FRANZ KALDEWEI GMBH & CO. KG

Effective Date: June 2019

File Number: C-6254

Revised Date: August 24, 2021

Product: Plumbing Fixtures (Porcelain Enameled Steel)

Void After: June 2024

This certificate is not evidence of current listing. To verify listing status, visit the IAPMO R&T Product Listing Directory at pld.iapmo.org

Identification

Each unit shall be permanently marked with the manufacturer's name or trademark. On sinks and lavatories, markings shall be applied to the underside in such a manner that the identification can be viewed when the cabinet door is opened. On bathtubs and shower receptors, markings shall be placed in such a position that it can be readily seen after installation. The product shall also bear the cC/IAPMO® triangular certification mark.

Characteristics:

Porcelain Enameled Formed Steel Plumbing Fixtures may include bathtubs, lavatories or sinks. To be installed in accordance with the manufacturer's instructions. Bathtubs and shower receptors without factory applied nailing flanges are listed as drop-in units only, and are not to be installed against the wall. Bathtubs and shower receptors intended for installation against a wall shall incorporate an integral, factory applied or field applied nailing flange in accordance with ASME A112.19.1/CSA B45.2.

Products listed on this certificate have been tested by an IAPMO R&T recognized laboratory. This recognition has been granted based upon the laboratory's compliance to the applicable requirements of ISO/IEC 17025.



Issued To: FRANZ KALDEWEI GMBH & CO. KG

File Number: C-6254

Product: Plumbing Fixtures (Porcelain Enameled Steel)

Effective Date: June 2019

Revised Date: August 24, 2021

Void After: June 2024

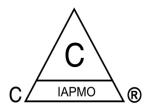
This certificate is not evidence of current listing. To verify listing status, visit the IAPMO R&T Product Listing Directory at pld.iapmo.org

Models

Note: The suffix "A" represents models also comply with ICC/ANSI A117.1-2003.

Shower Receptors

	uperplan	4000 4000
A399 Su		1000 x 1000mm
	uperplan	1200 x 1200mm
A407 Su	uperplan	1200 x 1000mm
A412 Su	uperplan XXL	1400 x 1000mm
A413 Su	uperplan XXL	1500 x 1500mm
A427 Du	uschplan XXL	1400 x 1000mm
A428 Du	uschplan XXL	1500 x 1500mm
A430 Su	uperplan XXL	1700 x 900mm
A436 Su	uperplan XXL	750 x 1600mm
A437 Su	uperplan XXL	800 x 1800mm
A440 Su	uperplan XXL	900 x 1600mm
A441 Su	uperplan XXL	900 x 1800mm
A441-Z31 Su	uperplan XXL	1829 x 914 mm right
A441-Z33 Su	uperplan XXL	1829 x 914 mm left
A442 Su	uperplan XXL	1000 x 1500mm
A443 Su	uperplan XXL	1000 x 1600mm
A443-Z31 Su	uperplan XXL	1000 x 1600mm
A444 St	uperplan XXL	1000 x 1700mm
A445 Su	uperplan XXL	1000 x 1800mm
A2272-5_v10s RIGHT Ca	ayonoplan	914 X 1524
A2272-5_v10s LEFT Ca	ayonoplan	914 X 1524
_A 2310 Ca	ayonoplan	762 x 1524 right
A2311 Ca	ayonoplan	762 x 1524 left
A2312 Ca	ayonoplan	813 x 1524 right
A2313 Ca	ayonoplan	813 x 1524 left



Issued To: FRANZ KALDEWEI GMBH & CO. KG

File Number: C-6254

Product: Plumbing Fixtures (Porcelain Enameled Steel)

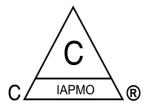
Effective Date: June 2019

Revised Date: August 24, 2021

Void After: June 2024

This certificate is not evidence of current listing. To verify listing status, visit the IAPMO R&T Product Listing Directory at pld.iapmo.org

0040		Dimension
_A 2316	Cayonoplan	914 x 1524 right
A2317 C	Cayonoplan	914 x 1524 left
386 S	Superplan	800 x 800mm
387 S	Superplan	900 x 750mm
388 S	Superplan	900 x 800mm
389 S	Superplan	1200 x 800mm
390 S	Superplan	900 x 900mm
390-Z31 S	Superplan	900 x 900
398 S	Superplan	1000 x 800mm
400 S	Superplan	900 x 700mm
401 S	Superplan	1200 x 700mm
402 S	Superplan	1000 x 750mm
403 S	Superplan	1200 x 750mm
404 S	Superplan	1000 x 900mm
405 S	Superplan	1100 x 900mm
406 S	Superplan	1200 x 900mm
408 S	Superplan XXL	1400 x 700mm
409 S	Superplan XXL	1700 x 700mm
410 S	Superplan XXL	1400 x 750mm
411 S	Superplan XXL	1700 x 750mm
423 D	Duschplan XXL	1400 x 700mm
424 D	Duschplan XXL	1700 x 700mm
425 D	Duschplan XXL	1400 x 750mm
426 D	Duschplan XXL	1700 x 750mm
429 S	Superplan XXL	1400 x 900mm
431 S	Superplan XXL	700 x 1600mm
433 S	Superplan XXL	700 x 1500mm
435 S	Superplan XXL	750 x 1500mm
438 S	Superplan XXL	900 x 1300mm



Issued To: FRANZ KALDEWEI GMBH & CO. KG

File Number: C-6254

Product: Plumbing Fixtures (Porcelain Enameled Steel)

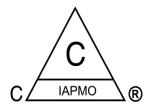
Effective Date: June 2019

Revised Date: August 24, 2021

Void After: June 2024

This certificate is not evidence of current listing. To verify listing status, visit the IAPMO R&T Product Listing Directory at pld.iapmo.org

Model Number	Description	Dimension
439	Superplan XXL	900 x 1500mm
440-Z31	Superplan XXL	1600 x 900
447	Superplan XXL	800 x 1500mm
762	Ladoplan	900 x 900mm
764	Ladoplan	800 x 1000mm
768	Ladoplan	1000 x 1000mm
2251	CAYONOPLAN	800 X 800
2254	CAYONOPLAN	900 X 900
2255	CAYONOPLAN	750 X 1000
2256	CAYONOPLAN	800 X 1000
2257	CAYONOPLAN	900 X 1000
2258	CAYONOPLAN	1000 X 1000
2259	CAYONOPLAN	750 X 1100
2261	CAYONOPLAN	750 X 1200
2262	CAYONOPLAN	800 X 1200
2263	CAYONOPLAN	900 X 1200
2264	CAYONOPLAN	800 X 1300
2266	CAYONOPLAN	800 X 1400
2267	CAYONOPLAN	900 X 1400
2270	CAYONOPLAN	750 X 1500
2271	CAYONOPLAN	800 X 1500
2272	CAYONOPLAN	900 X 1500
2275	CAYONOPLAN	750 X 1600
_A 2276	CAYONOPLAN	800 X 1600
2278	CAYONOPLAN	700 X 1700
2279	CAYONOPLAN	750 X 1700
_A 2272-1-Z31s	CAYONOPLAN	1524 X 889mm
_A 2316-5s-Z31 V01	CAYONOPLAN	1574,8 X 939,8mm
_A 2317-5s-Z31 V01	CAYONOPLAN	1574,8 X 939,8mm



Issued To: FRANZ KALDEWEI GMBH & CO. KG

File Number: C-6254

Product: Plumbing Fixtures (Porcelain Enameled Steel)

Effective Date: June 2019

Revised Date: August 24, 2021

Void After: June 2024

This certificate is not evidence of current listing. To verify listing status, visit the IAPMO R&T Product Listing Directory at pld.iapmo.org

Model Number	Description	Dimension
_A 2316-5s-Z31 V02	CAYONOPLAN	1574,8 X 939,8mm
_A 2317-5s-Z31 V02	CAYONOPLAN	1574,8 X 939,8mm
2330	CAYONOPLAN MULTISPACE	1200 X 1200mm

Note: The above listed shower bases can be provided with the following anti slip surfaces:SEC =with Secure Plus anti-slip surface

Bathtubs

Model Number	Description	Dimension
1111	KLASSIKDUO OVAL	1800X800X430
1113	KLASSIKDUO OVAL	1700X750X430
1127	Centro Duo	1700mm x 750mm
1128	Centro Duo	1800mm x 800mm
1129	MEISTERSTÜCK CENTRO DUO 1	1700mm x 75mm
1130	MEISTERSTÜCK CENTRO DUO 1	1700mm x 750mm
1131	MEISTERSTÜCK CENTRO DUO 2	1700mm x 750mm
1135	MEISTERSTÜCK CENTRO DUO 2	1800mm x 800mm
1136	MEISTERSTÜCK CENTRO DUO 1	1800mm x 800mm
1137	MEISTERSTÜCK CENTRO DUO 1	1800mm x 800mm
1732	Meisterstuck Conoduo	1700mm x 750mm
1733	Meisterstuck Conoduo	1800mm x 800mm